

Ruby

Goytre Wharf

£33,000

A 30ft 1992 Red Fabrications 3 berth traditional stern narrowboat

Ruby is ready for a perfect couples retreat on the Monmouthshire and Brecon canal.

Stepping into the stern cabin you will find space to your left that would accommodate a single mattress or a man-made single bed. To your right you will find some space for your cruising equipment.

You will find the control panel for the boat in the stern cabin.

Next on Ruby you will find your shower room which has a porta potti, an over head shower, a towel radiator and a square sized wash basin. There is also a port hole window and a decent size mirror.

Into the L shaped galley area there is a Thetford duplex cooker with a 4 burner gas hob, a sink, a under counter fridge, some storage for your groceries and a work surface for prepping your food.

Finally, you will find a cosy saloon area where you will find a cushioned sofa that will convert into a temporary double bed on the evening.

Stepping out onto the bow you will find some seating.

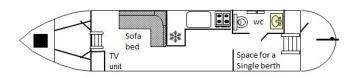
Ruby has had a new Beta 14 engine and a new Eberspacher diesel heater fitted within 2024 by Goytre Wharf.

To make an enquiry or arrange to view, please contact Goytre Wharf on 01873 880516.

Scan the QR code to view online







Overall length	30 feet
Beam	6 feet 10 inches
Draft	
Headroom	
No. of berths	3
Style of stern	Traditional
BSS certificate expiry	5th October 2025
Built	In 1992 by R & D Fabrications
Fitout	
Base	Steel 10mm
Hull	Steel 6mm
Cabin	Steel 4mm
Engine	Beta Marine Beta 14
Gearbox	PRM 90












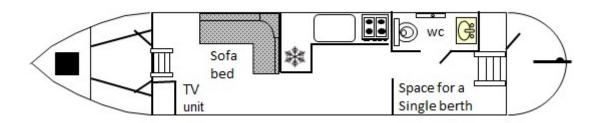














General

General

Name	Ruby
BW index number	52498
Safety certificate	YES
BSS certificate expiry	5th October 2025
BSS certificate number	BSSER-423014/21
Built	In 1992 by R & D Fabrications
Location	Goytre Wharf
Price	£33,000

Berths

No. of Berths	3
Double beds	
Double beds (temp)	1
Single beds	
Single beds (temp)	

Size

Overall length	30 feet
Overall beam	6 feet 10 inches
Overall draft	
Style of stern	Traditional

Structure

Manufacturer

Manufacturer	R & D Fabrications
Hull ID No.	
Build date	1992

Original steel thickness

Base	10mm
Hull	6mm
Cabin	4mm

Material

Base	Steel
Hull	Steel
Cabin side	Steel
Roof	Steel

Hull blacking

Last hull blacking	June 2024
Where	Goytre Wharf

Anodes

Fitted	NO
Date fitted	
Size	
No. of anodes	





Running gear

Engine

Make	Beta Marine
Model	Beta 14
Year	2024
Fuel	Diesel
Cooling	
Hours	38
Last serviced date	
Last serviced by	

Gearbox

Make	PRM 90
Model	
Year	
Reduction	2.1
Coupling	
Shaft diameter	
Propellor size	

Capacities

Fuel	70 L
Water	80 L
Gas type	LPG

No. of gas cylinders	2
Gas cylinder size	13kg

Interior

Fitted

Fitted by	
Date fitted	

Materials used

Floor	
Hull sides	
Cabin sides	
Deckhead	
Bulkheads	
Fittings	





Equipment

In the galley

Cooker type	Thetford
Cooker model	Duplex
Fridge type	
Fridge model	
Other	

Heating

Туре	Radiator
Make	Eberspacher
Model	Hydronics 3
Fuel	Diesel
Other remarks	Working order

Hot water

Туре	
Make	Eberspacher
Model	Hydronic S3
Fuel	
Other remarks	
Additional heating	

In the bathroom

Bath	
Shower	Yes
Hip bath	
Basin	Yes
Toilet type	Porta Potti
Toilet make	Thetford
Toilet model	
Toilet tank capacity	
Toilet remarks	

Electrical systems

DC voltage	Yes
No. of batteries (start)	1
No. of batteries (domestic)	2
Split charging	
Other	

240 volt electrical systems

Inverter make	
Inverter rating	
Generator make	
Generator rating	
Shoreline	NO
Other	

Other

Additional information

--

